



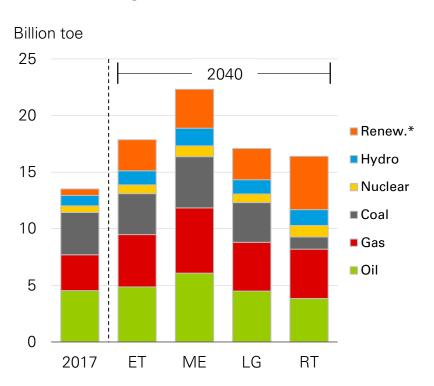
BP Energy Outlook 2019 edition

Spencer DaleGroup chief economist

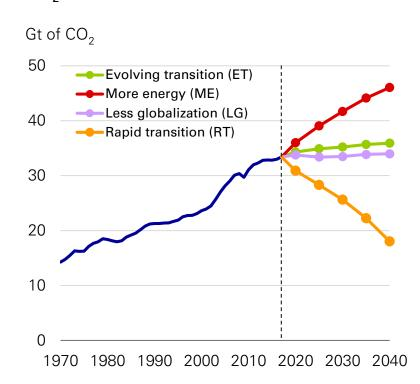
Energy Outlook scenarios



Primary energy consumption by fuel



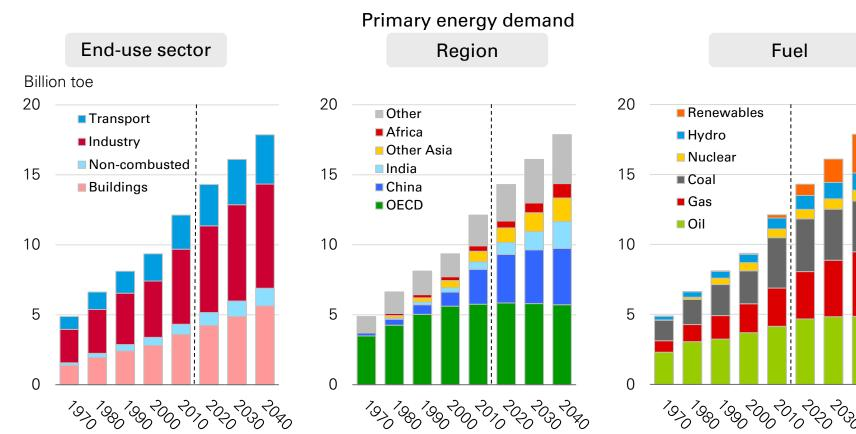
CO₂ emissions



^{*}Renewables includes wind, solar, geothermal, biomass and biofuels

Three windows on the energy transition



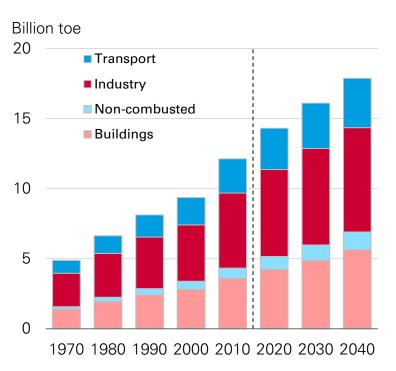


2019 BP Energy Outlook © BP p.l.c. 2019

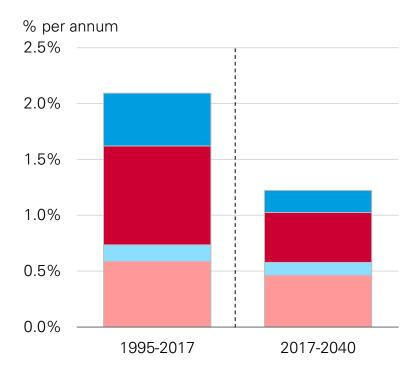
Energy demand by sector



Primary energy consumption by end-use sector



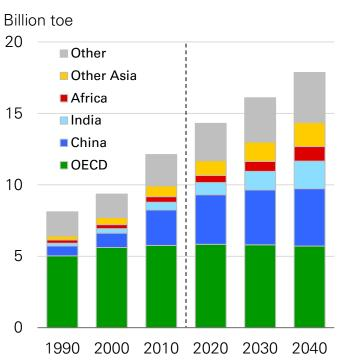
Annual demand growth and sector contributions



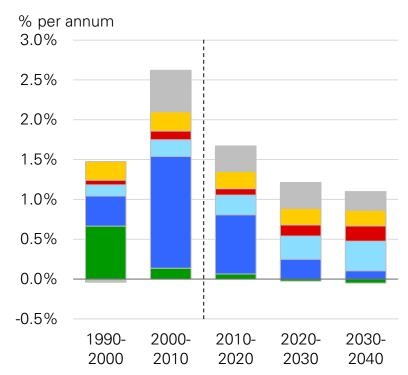
Regional energy demand

bp

Primary energy consumption by region



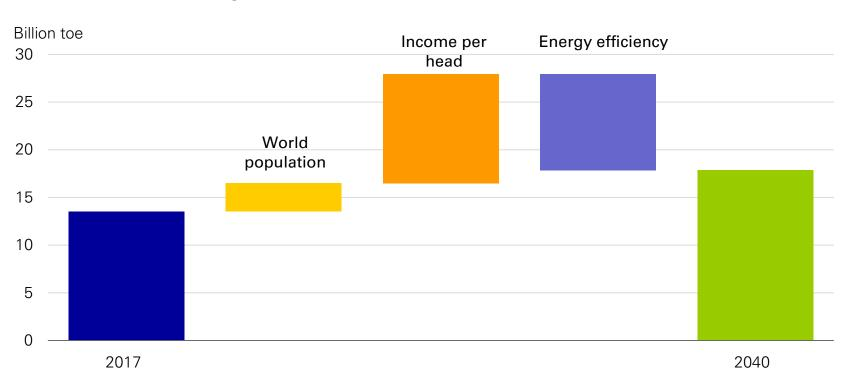
Primary energy growth and regional contributions



Increase in primary energy demand



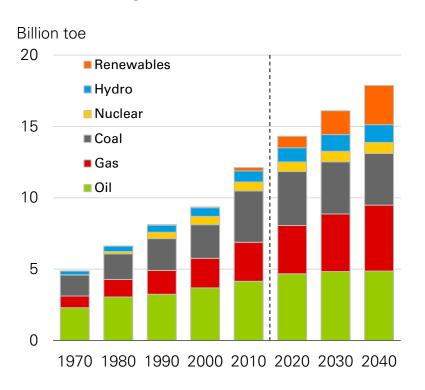
Increase in primary energy demand, 2017-2040



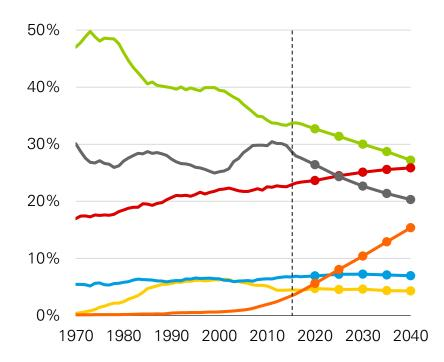
Global energy by fuel type

bp

Primary energy consumption by fuel




Shares of primary energy



Three windows on the energy transition





2019 BP Energy Outlook © BP p.l.c. 2019



- ▶ How much 'more energy' does the world need?
- How important are plastics for the future of oil demand?
- What might happen if the trade disputes escalate?
- How quickly could renewables grow?
- A low-carbon energy system: what more needs to be done?

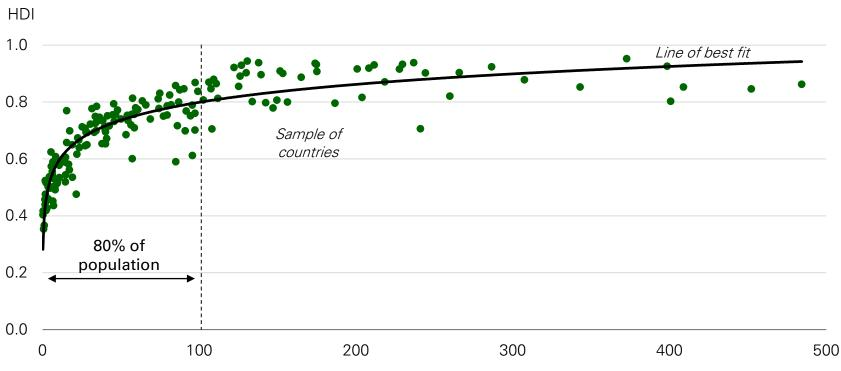


- How much 'more energy' does the world need?
- How important are plastics for the future of oil demand?
- What might happen if the trade disputes escalate?
- How quickly could renewables grow?
- A low-carbon energy system: what more needs to be done?

Human development and energy consumption



UN Human Development Index and energy consumption, 2017

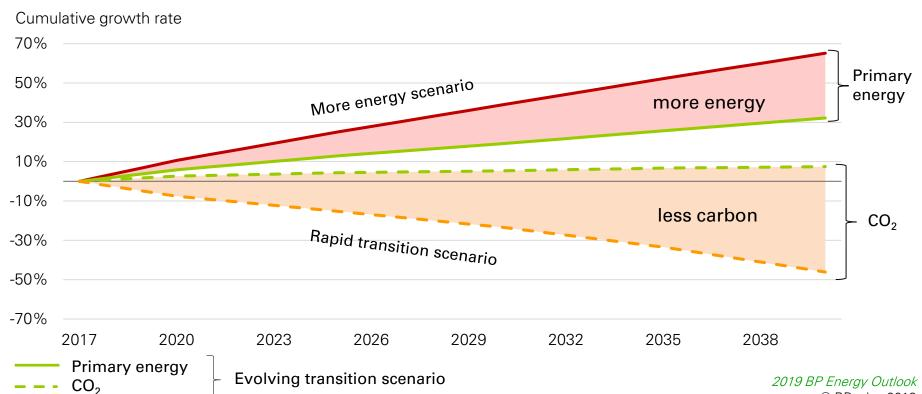


Gigajoules/head

Dual challenge: more energy, less carbon



Primary energy demand and carbon emissions



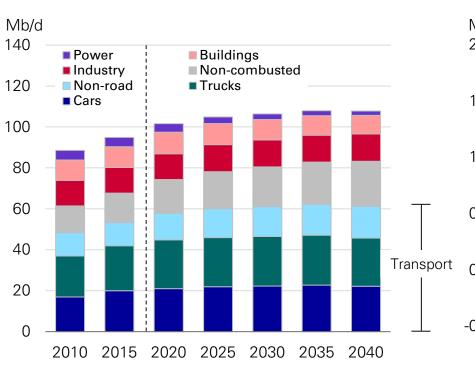


- ▶ How much 'more energy' does the world need?
- How important are plastics for the future of oil demand?
- What might happen if the trade disputes escalate?
- How quickly could renewables grow?
- A low-carbon energy system: what more needs to be done?

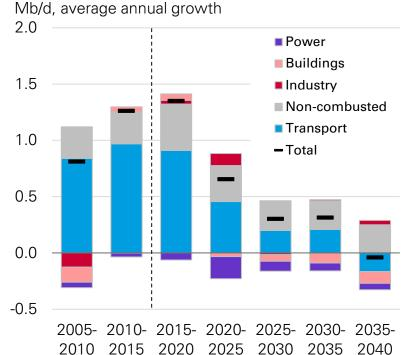
Demand for oil and other liquid fuels



Liquids demand



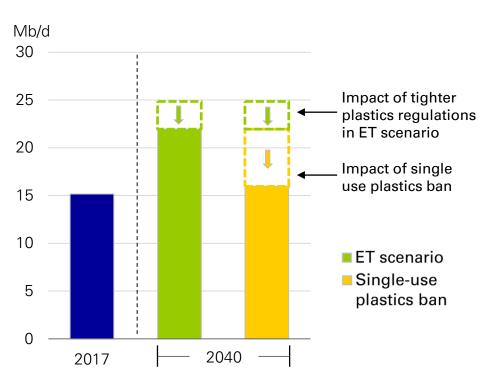
Liquids demand growth



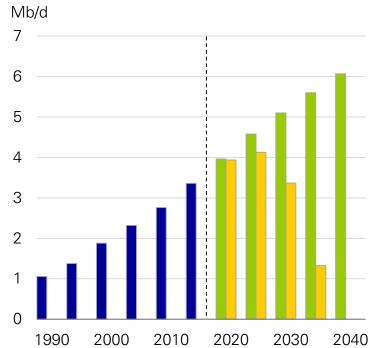
Demand for liquid fuels and plastics



Demand for non-combusted liquid fuels

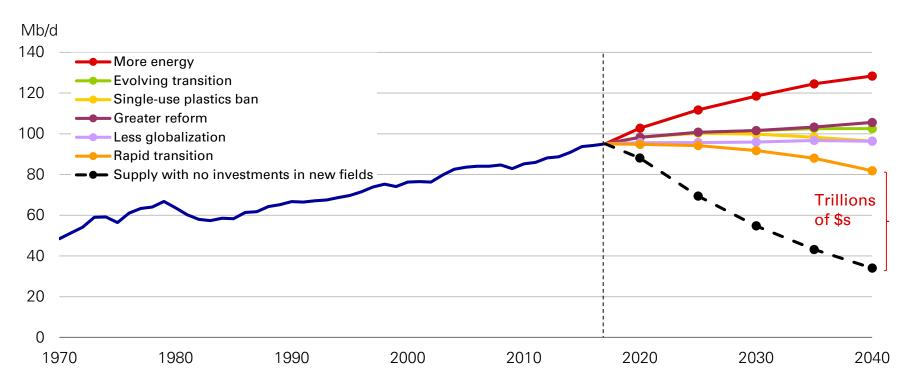


Liquid feedstocks for single-use plastics



Demand and supply of oil







- ▶ How much 'more energy' does the world need?
- How important are plastics for the future of oil demand?
- What might happen if the trade disputes escalate?
- How quickly could renewables grow?
- A low-carbon energy system: what more needs to be done?

Less globalization scenario

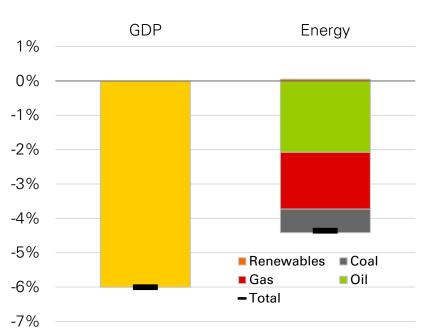


- Reduced openness and trade leads to slight reduction in trend global GDP growth
- Concerns about energy security adds a small risk premium (10%) to imported energy

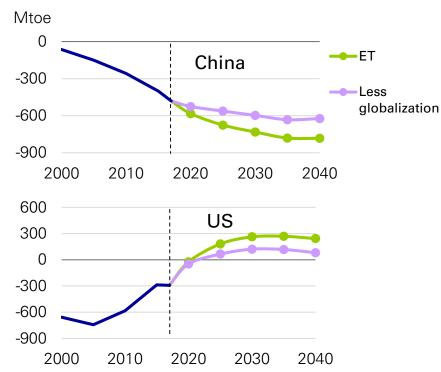
Alternative scenario: Less globalization



Difference relative to ET scenario in 2040: Global GDP and energy



Net exports (oil & gas)



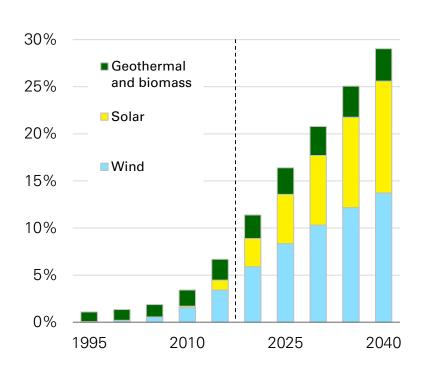


- ▶ How much 'more energy' does the world need?
- How important are plastics for the future of oil demand?
- What might happen if the trade disputes escalate?
- How quickly could renewables grow?
- A low-carbon energy system: what more needs to be done?

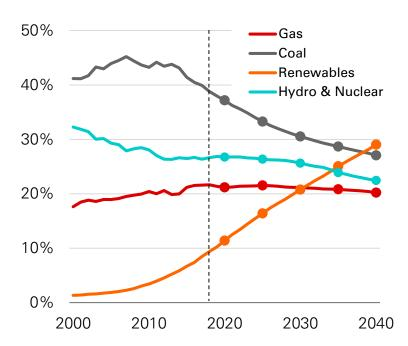
Renewable energy

bp

Renewables share of power generation



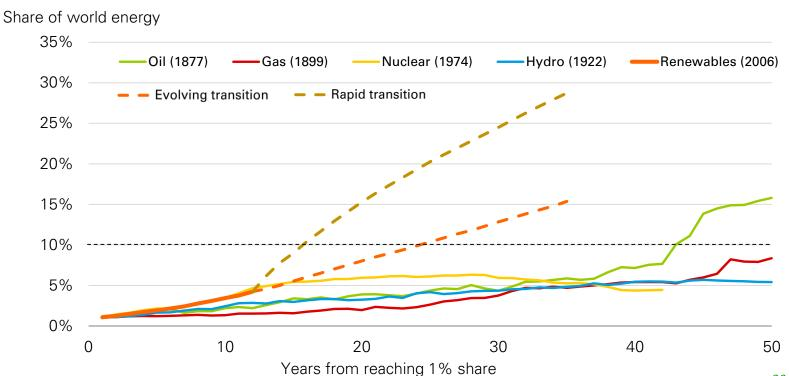
Fuel shares in power



Speed of energy transition



Speed of penetration of new fuels in global energy system



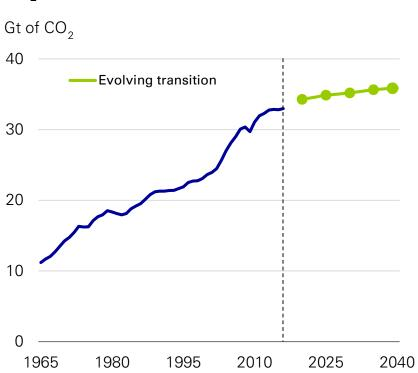


- ▶ How much 'more energy' does the world need?
- How important are plastics for the future of oil demand?
- What might happen if the trade disputes escalate?
- How quickly could renewables grow?
- A low-carbon energy system: what more needs to be done?

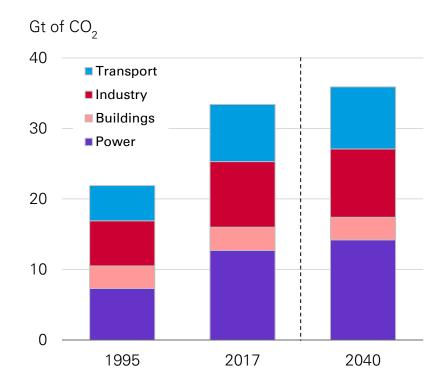
CO₂ emissions in ET scenario



CO₂ emissions



CO₂ emissions by sector



Rapid transition scenario: policy measures

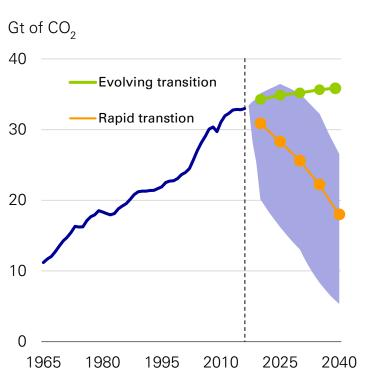


- Wide range of policy measures: broadly equivalent in terms of their implied costs and effort
- No silver bullet: a comprehensive set of policy measures is needed
- Carbon prices are key, especially in the power and industrial sectors
- Role for targeted regulatory measures, especially until carbon prices reach material levels

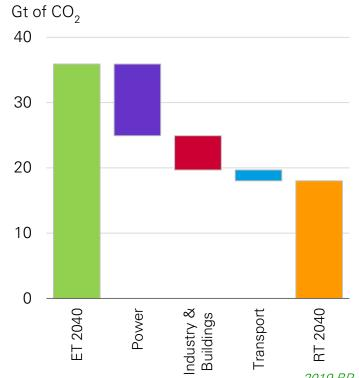
CO₂ emissions



CO₂ emissions



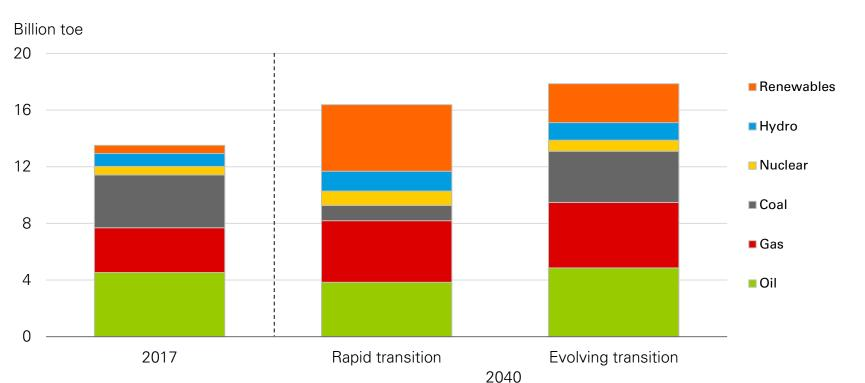
CO₂ in 2040: ET vs RT scenario



Global energy demand and fuel mix



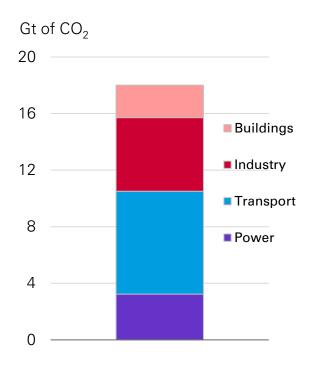
Primary energy consumption by fuel



Hard-to-abate carbon emissions



CO₂ emissions in RT scenario in 2040



Decarbonise power sector

- Renewables
- Gas (and coal) plus CCUS
- Energy storage and demand-side-response

Other low-carbon energy sources and carriers

- Hydrogen
- Bioenergy

Efficiency

- Circular economy
- Process efficiency

Storage and removal of carbon

- CCUS
- Negative emission technologies, eg land carbon, bioenergy with CCS (BECCS)





BP Energy Outlook 2019 edition

Spencer DaleGroup chief economist